Fusion4 MultiPak

Honeywell Enraf





Oil is big business, and precision is everything. Additive faults can be expensive, but not all control systems are made equal.

With 35 years of additive control experience, having sold over 100,000 additive injectors worldwide, industry leader Honeywell Enraf has created the most advanced additive controller on the market. The Fusion4 MultiPak features the greatest I/O density available — which combines to offer exceptional functionality and unrivalled stream control. With enhanced information, precision and integration capabilities, Fusion4 MultiPak is part of an extensive portfolio of products which combine seamlessly. Turning a blind eye could cost you more than you think. Don't take the risk.

Global Experience. Locally Applied.

The Fusion4 MultiPak combines the industry standard MonoBlock additive metering and control manifold with the Fusion4 MSC-A (Multi Stream Controller -Additive). This system is designed exclusively to manage chemical injection, and continuously monitors the correct additive volumes across up to 12 streams (with future expandability to 24), ensuring the additive ratio is correct at every point in each transaction. The MultiPak is the perfect multiple stream additive injection solution for a number of chemical transfer operations:

- Road Loading
- Rail Loading
- Aviation Refueling
- Storage Transfers
- Marine Bunkering
- Pipeline Transfers
- Transport Bunkering
- Mining Reagent Dosing

Take Control

Precision by Design

Utilising the Fusion4 MSC-A, the MultiPak brings a whole new dimension to the precision of additive injection applications. Precision is as much about knowing when things are going wrong, as it is about controlling when everything is right. MSC-A monitors more critical operational parameters than any other device, meaning that both it, and you, know as soon as the precision of your additive operation is threatened.



The Information Age

If precise control is at the heart of the Fusion4 MultiPak, then information is in its DNA. At every level the MSC-A collates, displays, archives and distributes an unparalleled level of system information, equipping the user to make the right operational and business decisions. Control optimization, transaction traceability, calibration security, and enhanced diagnostic tracking, are all facilitated by this advanced level of data, leaving the user without a shred of doubt about the effectiveness of their additive operation.

Connectivity is Key

The need for seamless integration is a core driver for the Fusion4 portfolio and the MultiPak excels in every aspect. Three ethernet ports and seven serial ports is testimony to that. The library of embedded communications protocols permits plug and play connectivity to other Honeywell systems, such as Terminal Automation Solutions (TAS), Load Computers and Fusion4 Portal software suite, as well as 3rd party systems utilising protocols such as Modbus. Additionally at the wetted end, the pre-installed MonoBlock hardware which controls the physical injection capability, is fully cabled, flow tested and calibrated in

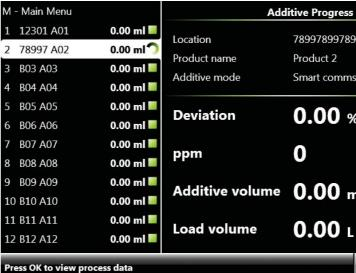
the MultiPak Station arrangement, reducing installation costs and pre-commissioning start up time.

Efficient Configuration and Updates

Configure it from new in less than 60 seconds with the smart, handheld Local Access Device (LAD) for a quicker, more efficient start-up, and use the LAD again to update firmware live in the field, boosting productivity. There's no need to power down, open, and exchange EPROMs in the MSC.

Smart Calibration and Diagnostics

The Fusion4 MultiPak also includes a Calibration Wizard which automatically captures every calibration record (including time stamps, calibration volumes, k-factor corrections and even meter serial numbers), for greater traceability and security. Multiple Diagnostics Dashboards for complete hardware and communications monitoring from a single screen, helps boost reliability and reduce maintenance time.



789978997899789978 B10 Smart comms 0.00 % Additive volume 0.00 ml 0.00 L08:27:01

Flexible I/O and Interfacing

Assign functions to any input or output with configurable I/O. Flexible interfacing is possible via the LAD, which can copy and paste a configuration files to and from any other MSC device. The LAD also facilitates two way data communications between the Fusion4 MSC, allowing rapid, secure transfer of transaction data, calibration records and firmware upgrades.

Remote Visibility

Fusion4 Portal software package is also supported for remote monitoring and printing of all MSC transactions, alarms and communication status via Ethernet

Powerful Logging

The MSC can store 120,000 transaction logs, 2,000 alarm logs and 1,200 calibration records. Advanced alarm handling, meanwhile, monitors nearly twice as many injection control parameters than any other device, while its 8" QVGA full colour screen clearly annunciates and differentiates all alarm conditions across all 12 streams.

Full System Control

With modular expansion pack upgradability, the MSC-A has the I/O capability to manage all peripheral system elements such as pump starting and monitoring, tank level monitoring, block valve control and system pressure and temperature monitoring.

injection management.

Rapid Start-Up:

With the Calibration Wizard and 60-second configuration.

computers, facilitating whole bay

A Better Solution

Multiple Language Support:

English (US), English (UK), Chinese,

Italian, Dutch, German and Polish.

Japanese, French, Spanish, Portuguese,

Can communicate with up to 6 master

devices simultaneously, such as load

Zero Downtime:

Multiple Masters:

Firmware upgrades live in the field with the LAD.

Configurable, Expandable I/O: Scalable functionality via MSC-A Expansion Packs.

Huge Transaction Archives: Up to 120,000 transaction records.

Advanced Alarm Handling:

Monitor nearly twice as many injection control parameters than any other device.

Real-time Diagnostics:

From the multiple diagnostics dashboards (Stream, I/O type, System Health, Ethernet and Serial Comms) plus Switch Count Register for every single I/O.

or Serial comms.

- Over 60 years experience in terminal operations
- Over 100,000 injectors sold worldwide
- A pioneer in smart additive injection
- Solutions for every application
- Local support with global expertise
- Single source provider with wide portfolio

Keeping You in Control

The Fusion4 LAD increases functionality of the MSC in the field, allowing intuitive navigation of the device menus. Hazardous area approved, two way data communications between the MSC and the LAD facilitate rapid downloading of transaction data, alarm logs, and calibration records, to the LAD's removable SD card. Calibration records can then be remotely loaded into a dedicated report generator optimum traceability. The LAD also enables rapid upload of configuration files for super fast set up, or download for copying to other devices or secure system back-up. Firmware upgrading to live devices in the field, uploading of language packs, assignable short cut key, and backlight for nighttime operation are just a few of the many other LAD features.

Technical Features

Additive Supply

Suitable for wherever there is a pressurized additive supply with a typical additive supply pressure of 1 MPa (10 bar/145 psi).

A minimum 300 kPa (3 bar/45 psi) differential between the additive supply pressure and main product flow pressure is required.

Mounting Arrangements

The Fusion4 MultiPak is available in 'Station' and 'Modular' formats. The Station consists of pre-integrated additive injector panels with the Fusion4 MSC-A, on a free-standing frame, providing rapid installation and commissioning. Modular arrangement provides the additive injector panels and the MSC-A individually, for flexible field installation. Both systems are available with one or two 6-way injector panels.

Expansion Packs (EXP)

Enable the modular enhancement of MSC-A functionality. Each EXP consists of a hardware and a licensing element, which incrementally scales up the control capability of the MSC-A. See the Expansion Pack Table below for details. Each EXP can be upgraded in the field.

Injector Mounting

MonoBlocks mounted on the rear panel of the Fuison4 MultiPak Station will be inverted. This ensures that all injector inlets and outlets are at the same side of the station, for both sets of injectors.

Standard/Low/Extended Flow Injectors

Standard and low flow injectors are ATEX/ IECEx options. Extended flow injectors are the FM/CSA standard.

Based on typical loading flow rates of 2,400 L/min or 600 gal/min: Standard flow and Extended flow injectors accommodate applications between 100 and 3,000 ppm with a typical shot size of between 15cc and 200cc. Low flow injectors accommodate applications between 20 and 600 ppm, with a typical shot size of between 3cc and 40cc.

Ryton (Polymer) Gears

Fitted as standard, with stainless steel available where Ryton is chemically incompatible.

Blocking Solenoids

Increase the security of any additive operation by providing a secondary isolation capability to every additive stream. This minimizes the potential for large additive losses due to mechanical failures.

Inlet and Outlet Isolation Ball Valves

Available pre-installed on either side of the MonoBlock, for manual isolation.

'Quick Release' Flushing Connections

Fitted between the isolation ball valves and the block, allowing the decontamination of the MonoBlock prior to maintenance, are also available.



EXP Packs	Fusion4 MultiPak	Fusion4 MultiPak + EXP1	Fusion4 MultiPak + EXP2	Fusion4 MultiPak + EXP3
Typical Application	Cost effective communication based control with no field IO requirements. Includes multiple Serial Comms.	Mid level capabilty permitting 'Inject Now' pacing and basic field IO requirements. Plus multiple Serial Comms and Ethernet.	Advanced capabilty permitting enhanced field IO requirements including analogue and RTD. Plus multiple Serial Comms and Ethernet.	Superior capabilty permitting full hi-freq pacing and optimium field IO functionality for total system control and redundancy.
	# Up to 12 injectors – comms pacing	# Up to 12 injectors – comms pacing	# Up to 12 injectors – comms pacing	# Up to 12 injectors – comms pacing
	# Up to 6 injectors – hi-freq pulse pacing	# Up to 6 injectors – hi-freq pulse pacing	# Up to 6 injectors – hi-freq pulse pacing	# Up to 12 injectors – hi-freq pulse pacing
	# Self Pace Mode	# Up to 12 injectors – hardwired Inject Now pacing # Self Pace Mode	# Up to 12 injectors – hardwired Inject Now pacing # Self Pace Mode # Up to 7 injectors analogue pacing	# Up to 12 injectors – hardwired Inject Now pacing # Self Pace Mode # Up to 12 injectors analogue pacing
Hardware Included	1 x Backplane 1 1 x CAN-PSF 1 x CAN-ARM 1 x FUSE BOARD	1 x Backplane 1 1 x CAN-PSF 1 x CAN-ARM 1 x FUSE BOARD 1 x CAN-IN-OUT	1 x Backplane 1 1 x CAN-PSF 1 x CAN-ARM 1 x FUSE BOARD 2 x CAN-IN-OUT	1 x Backplane 1 1 x Backplane 2 1 x CAN-PSF 2 x CAN-ARM 2 x FUSE BOARD 2 x CAN-IN-OUT
	Note: Each injector requires 1 SPI	+ 1 AC Output Note: Each optional Blo	cking Solenoid requires an additional AC Ou	tput
Ethernet Ports	0	1	1	3
Serial Ports	3	3	5	7
Pulse In - hi freq	12	12	12	24
AC Out - SSR	12	16	20	32
AC/DC Out - EMR	0	10	20	20
AC Inputs	0	3	6	6
DC Inputs	0	15	30	30
Analogue Out	0	0	3	4
Analogue In	0	0	7	14
RTD's	0	0	3	6
Pulse Out	2	2	2	4

Technical Specifications

Station (full)

approx 210 kg

Approvals	MSC	Sensor	Solenoid
ATEX	II 2 G Ex d [ia] IIB T6 Gb	II 2 G Ex d IIC T6 Gb	II 2 G Ex m II T3/T5 Gb
IECEx	Ex d [ia] IIB T6	Ex d IIC T6 Gb	Ex m IIC T3/T5 Gb
FM	Class1 Div1 Group C&D T6	Class1 Div1 Group C&D T6	Class1 Div1 Group C&D T3A/B
CSA/CUL	Class1 Div1 Group C&D T6	Class1 Div1 Group C&D T6	Class1 Div1 Group C&D T3A/B
PESO/CCOE	Zone 1 Ex d [ia] IIB T6 Gb	Zone 1 EEx d IIC T6	Zone 1 Ex mb

Flow	ATEX/IECEx/PESO	FM/CSA		
Nominal K-Factor	Standard Flow 760 p/L Low Flow 1460 p/L	Extended Flow 5000 p/USgal		
Meter Accuracy	0.50%	0.50%		
Meter Repeatability	0.25%	0.25%		
Max Flow Rate	11 L/min	2.5 USgal/min		
Min Flow Rate	0.1 L/min	0.1 USgal/min		
Max Pressure	1.6 MPa	400 psi		
Max Viscosity	300 cst.	300 cst.		
Environmental	000 031.	000 001.		
Operating Temperature	-20 °C to +65 °C	-4°F to +149°F		
Operating temperature	(SSC -40 °C to +65 °C)	(SSC -40°F to +149°F)		
Storage Temperature	-40 °C to +85 °C	-40°F to +185°F		
Protection Class	IP66	IP66		
Humidity	5% - 95% Non-Condensing	5% - 95% Non-Condensing		
Materials	070 0070 North Contactioning	070 0070 North Cortact tolling		
rame	Galvanised Steel	Galvanized Steel		
Back-plate	304 Stainless Steel	Aluminum		
Enclosure	Aluminium, Anodised	Aluminum, Anodized		
Manifold	303 Stainless Steel	303 Stainless Steel		
Meter Gears	538 Ryton (SS optional)	538 Ryton (SS optional)		
Solenoid Seals	Isolast Plus® (J9515) (PTFE optional)	Chemraz® (PTFE optional)		
	Isolast Plus [®] (J9515) (PTFE optional)	Chemraz ^s (PTFE optional)		
Connections				
Cable entries	6xM40, 6xM32, 2xM20	4x 1¼" NPT, 4x 1" NPT		
Manifold Connections	3/8" NPT	3/8" NPT		
Isolation Valves (optional)	½" NPT	½" NPT		
Electrical				
Voltage	88 to 264 Vac 50/60 Hz	88 to 264 Vac 50/60 Hz		
Flow meter Inputs	12 x 5 kHz dual input	12 x 5 kHz dual input		
	Configurable as 24 single PI	Configurable as 24 single Pl		
DC Inputs (max)	60	60		
AC Inputs (max)	12	12		
DC Outputs (max)	4	4		
DC/AC-EMR Outputs (max)	40	40		
AC-SSR Outputs (max)	40	40		
Analogue Inputs (max)	14	14		
Analogue Outputs (max)	6	6		
RTD's (max)	6	6		
RS 485 Comms Ports (max)	7	7		
Ethernet Ports	3	3		
Interfacing				
Serial interfaces	RS 485, FlexConn, Modbus RTU, Mo	odbus Legacy, Slip+, FMC Smith		
Ethernet Protocols	FlexConn TCP/IP, Modbus TCP/IP			
Display	8" WVGA colour TFT LCD screen	· · · · · · · · · · · · · · · · · · ·		
Languages		English (US), English (UK), French, German, Spanish, Dutch, Chinese, Japanese, Polish, Italian, Portuguese		
Handheld Devices	Fusion4 LAD (Local Access Device), Fusion4 IR Controller (Infra Red)			
	. 30.011 2 12 (2000/100033 20100), 1 001	Sandonor (inner los)		
Weights	approx 70 kg	approx 155 lb		
6-Way Panel	approx 70 kg	approx 155 lb		
MSC-A	approx 53 kg	approx 115 lb		

approx 460 lb

Identification Code

CV 1-6 Product Family HELA50 Fusion4 MultiPak ATEX/IECEX HELO70 Fusion4 MultiPak FM/UL CV 7 Mounting A Fusion4 MultiPak Station MSC-A c/w 1 Backplate (6) B Fusion4 MultiPak Station MSC-A c/w 2 Backplates (12) Fusion4 MultiPak Modular + MSC-A c/w 1 Backplate (6) Fusion4 MultiPak Modular + MSC-A c/w 2 Backplates (12) CV 8 I/O Expansion A Fusion4 MultiPak B Fusion4 MultiPak + Expansion Pack 1 • Fusion4 MultiPak + Expansion Pack 2 Fusion4 MultiPak + Expansion Pack 3 CV 9 Supply Voltage 110Vac - 50Hz B 120Vac - 50/60Hz © 230Vac - 50Hz 240Vac - 50/60Hz CV 10 Back Plate 1 Pos 1 Number Of Standard Flow Injectors—Back plate 1 (6) 0023456 Pos 2 Number of Low/Extended Flow Injectors—Back plate 1 (6) 0023456 Pos 3 Standard Flow & Gear Material—Backplate 1 No Standard Flow Injector Selected A Standard Flow—Ryton Gears—(760 p/L) B Standard Flow—Stainless Steel Gears—(760 p/L) Pos 4 Low/Extended Flow & Gear Material Backplate 1 No Low Flow Injector Selected 6 Low Flow—Ryton Gears—(1460 p/L) Low Flow—Stainless Steel Gears—(1460 p/L) Extended Flow—Ryton Gears—(5000 p/USgal) • Extended Flow—Stainless Steel—(5000 p/USgal) 6 Extended Flow—Stainless Steel gears an HR elastomers—(5000 p/USgal) CV 11 Back Plate 2 Pos 1 Number Of Standard Flow Injectors — Back plate 2 (12) 0023456 Pos 2 Number Of Low/Extended Injectors — Back plate 2 (12) 0023456 Pos 3 Standard Flow & Gear Material — Backplate 2 No Standard Flow Injector Selected A Standard Flow—Ryton Gears—(760 p/L) B Standard Flow—Stainless Steel Gears—(760 p/L) Pos 4 Low/Extended Flow & Gear Material Backplate 2 No Low Flow Injector Selected **©** Low Flow—Ryton Gears—(1460 p/L) Low Flow—Stainless Steel Gears—(1460 p/L) **(**Extended Flow—Ryton Gears—(5000 p/USgal) **(5000 p/USgal)** Extended Flow—Stainless Steel—(5000 p/USgal) **6** Extended Flow—Stainless Steel gears an HR elastomers—(5000 p/USgal)


(continued on next page)

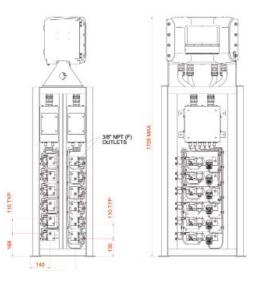
Identification Code (continued)

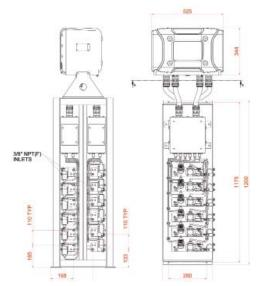
CV 12 Back Plate 3 Pos 1 Number Of Injectors Standard—Back plate 3 (18) Not Yet Available
CV 13 Back Plate 4 Pos 1 Number Of Injectors Standard—Back plate 4 (24) Not Yet Available
OV 14 Solenoids & Valves Pos 1 Solenoid Seat Material I Isolast (ATEX standard) PTFE Chemraz (FM standard) Pos 2 Solenoid Temperature Class Not Requested T3 - Exm T6 - Exd Pos 3 Blocking Solenoid, Isolation & Flushing Options Not Requested Isolation valves - Inlet & Outlet Isol

Dimensional Drawing

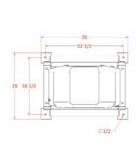
Fusion4 MultiPak Station (ATEX)

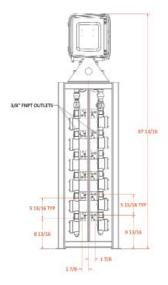





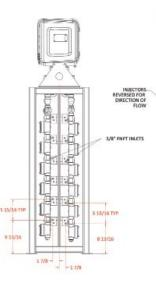


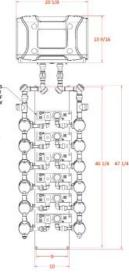
Fusion4 MultiPak Station (FM)











For More Information

To learn more about Honeywell Enraf's Fusion4 MultPak solutions, visit www.honeywellenraf.com or contact your Honeywell Enraf account manager.

Americas

Honeywell Enraf Americas, Inc. 2000 Northfield Ct. Roswell, GA 30076

USA

Phone: +1 770 475 1900 Email: enraf-us@honeywell.com

Europe, Middle East and Africa

Honeywell Enraf Delftechpark 39 2628 XJ Delft The Netherlands

Phone: +31 (0)15 2701 100 Email: enraf-nl@honeywell.com

Asia Pacific

Honeywell Pte Ltd. 17 Changi Business Park Central 1 Singapore 486073

Phone: +65 6355 2828

Email: enraf-sg@honeywell.com



EN-13-04-ENG July 2013 © 2013 Honeywell International Inc.